Nevada Rural Communities • 10.28.2024 ARPA Spending in the Rural Areas

Marty Elquist, Chief Programs Officer The Children's Cabinet



Introduction & Discussion Outline



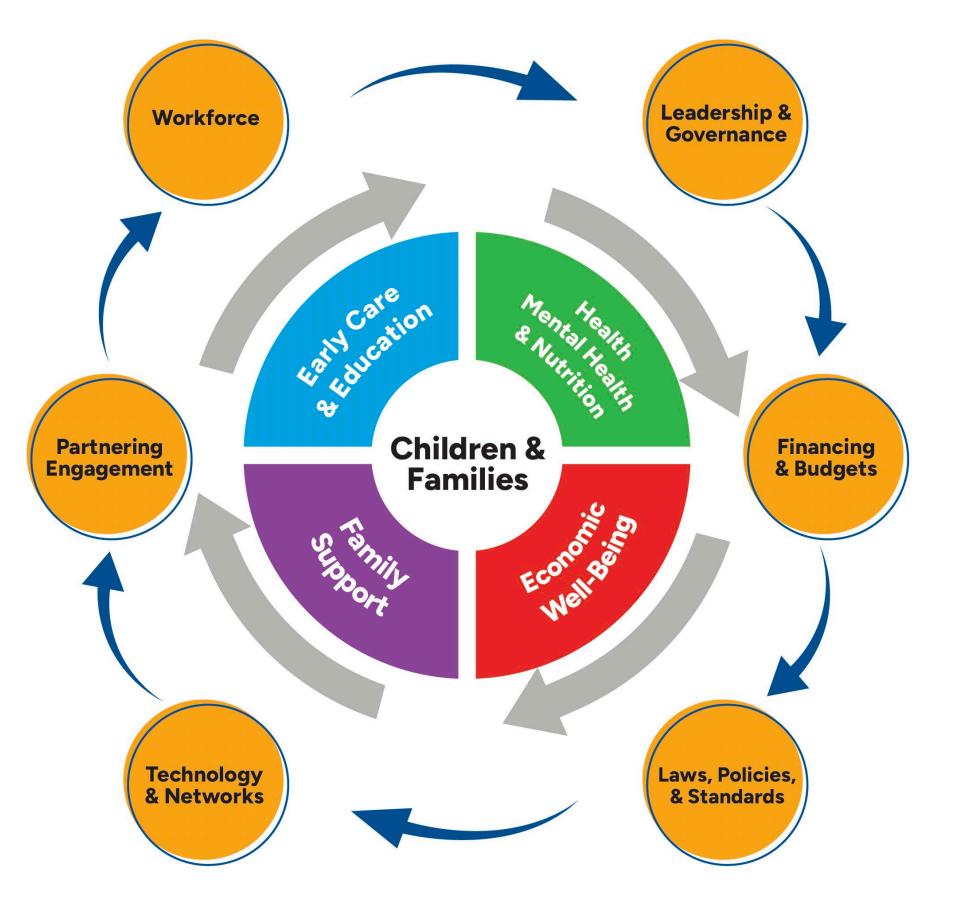
Marty Elquist, M.S.
Chief Programs Officer
The Children's Cabinet
melquist@childrenscabinet.org

- Where is early education in the early childhood system?
- Why are the Quality Care investments so important?
- What does child care look like in our rural areas?
- Overview of COVID Stimulus Funding & Programs Funded
- Where do we go from here?
- Q&A



Working Toward a Comprehensive System for Nevada's Children & Families

- > Centered on Children & Families
- Direct Services by Sector
- Support Structures







Where Does Child Care Sit?

Early Learning
also encompasses
District Pre-K
Family, Friend, Neighbor
Kith & Kin
Out-of-School Time



Children who have quality early learning experiences have:

Kindergarten & Elementary School

- Improved school readiness skills
- Improved math & language ability
- Fewer cognitive and social issues
- Less likely to be in special education
- Less likely to repeat a grade

Middle & High School

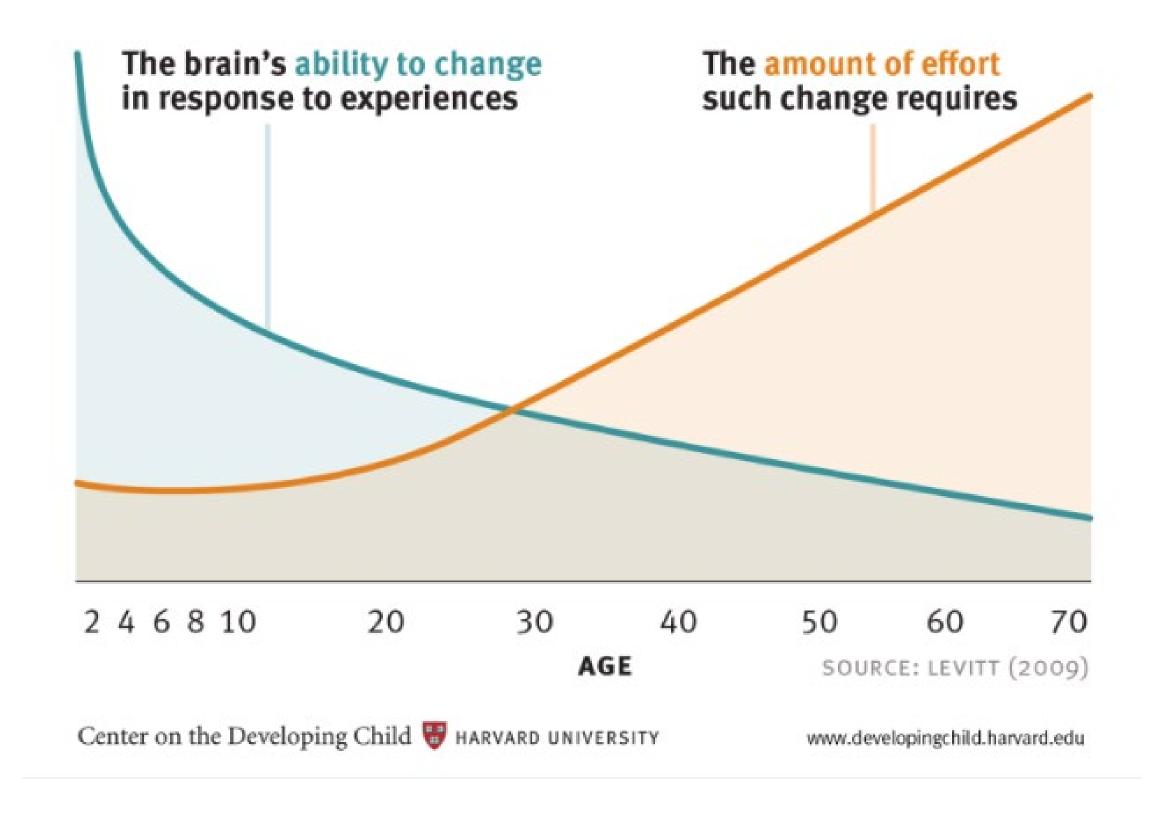
- Less likely to enter juvenile detention programs
- More likely to graduate from high school

Adulthood

- More likely to be in a high-skilled job or higher education at age 21
- Less likely to commit a crime or felony
- Less likely to rely on social assistance programs (e.g., TANF, food stamp, housing)







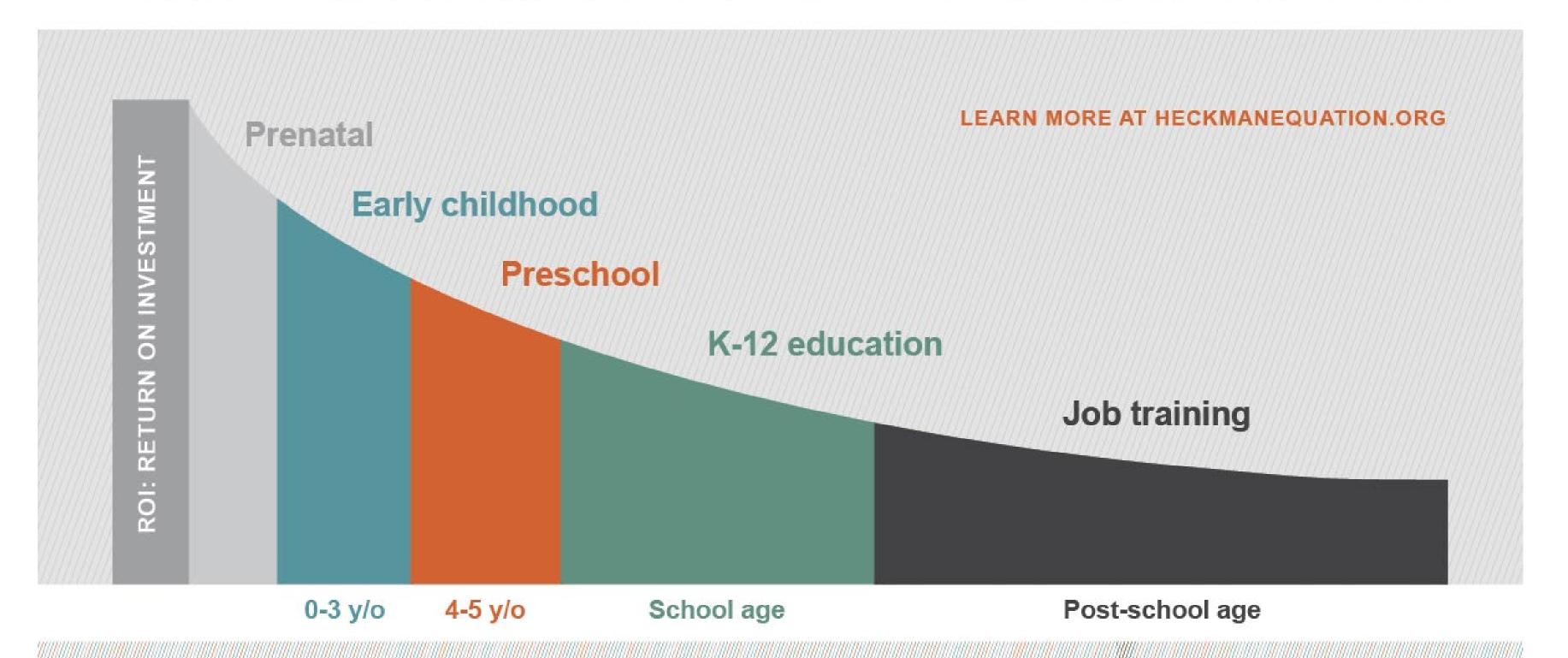
"It is easier and less costly to form strong brain circuits during the early years than it is to intervene of "fix" them later."

~Harvard Center for the Developing Child, 2009





Economic impact of investing in early childhood learning.






What Does a High-Quality Program Look Like?

- Staff trained in early childhood development
- Focus on relationships and adult/child interactions
- Strong family engagement and involvement
- Assessment of growth and development aligned with developmental milestones
- Learning opportunities are adapted to child's developmental assessment
- Hands-on learning opportunities and developmentally appropriate curriculum and materials
- Safe, healthy environment that supports ability for children to learn & explore



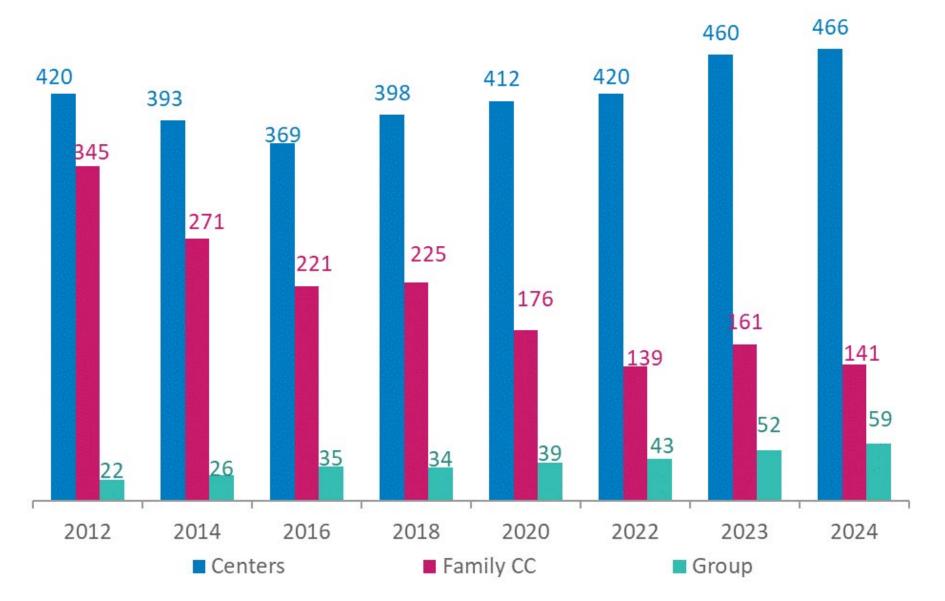
Children Birth to Age 12 455,081 454,411 451,580 448,236 448,254 2021 2020 446,221 2019 2022 20 18 442,577





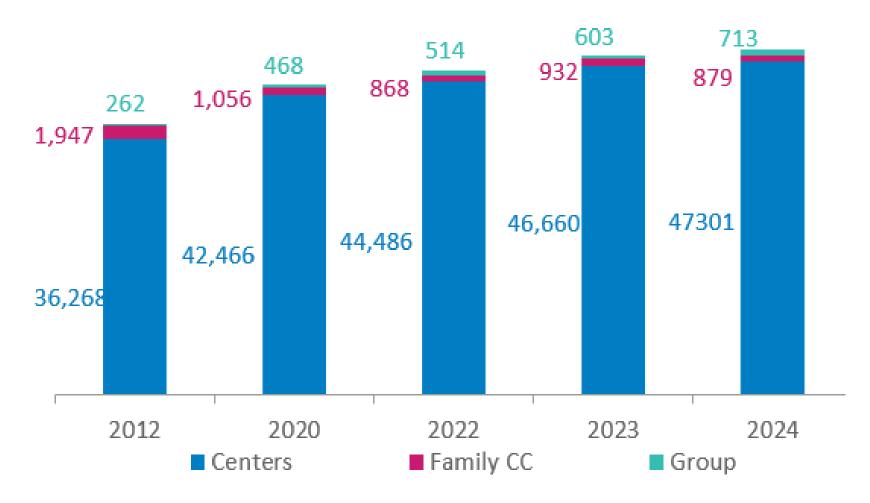


Licensed Child Care Supply in Nevada



Nevada Licensed Programs

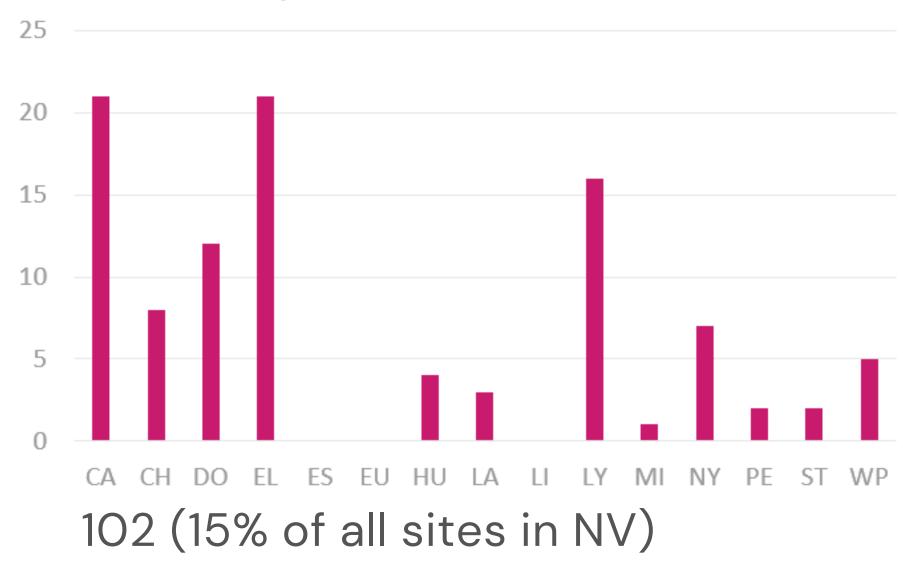
Nevada Licensed Capacity (Slots)



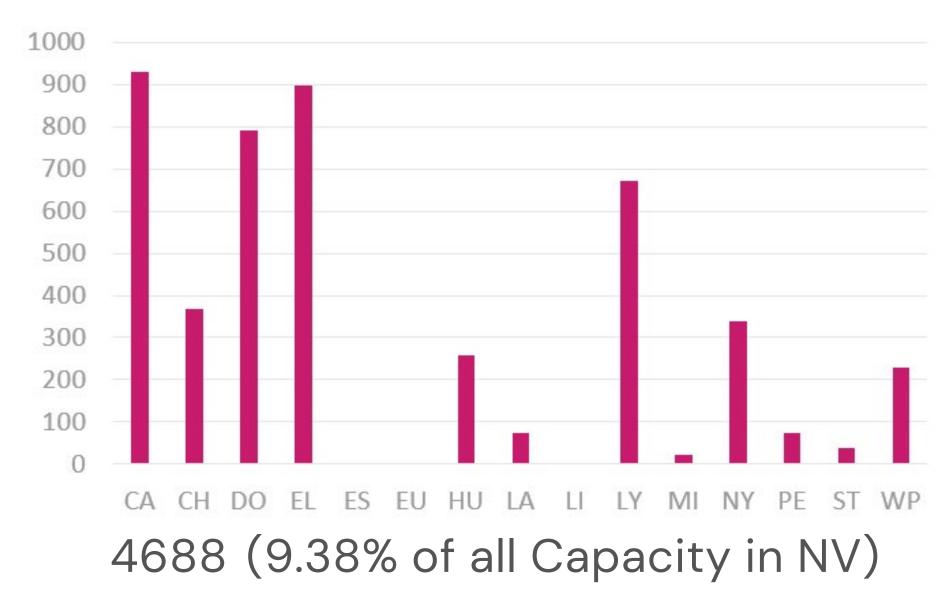


Licensed Child Care by Rural County • April 2024

Licensed Programs



Nevada Licensed Capacity (Slots)





Child Care Supply Across Rural Counties

102 programs
4688 slots





82 Programs Licensed Capacity 4478

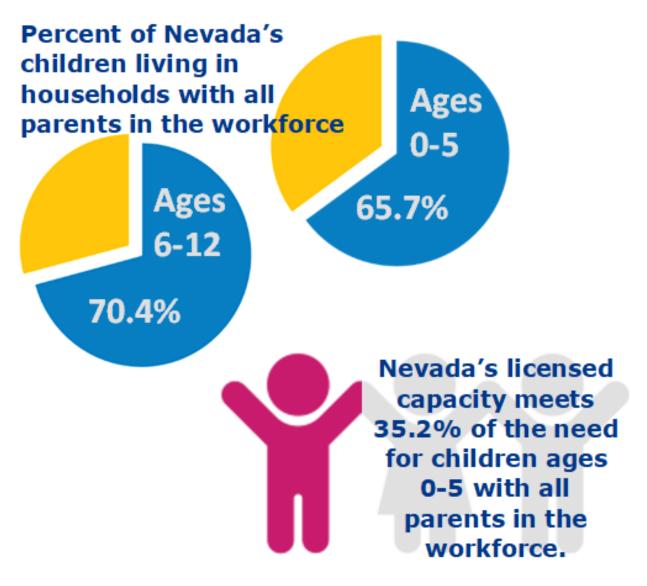


Licensed Child Care Homes

20 Programs (6 FCCS & 14 group FCCs) Licensed Capacity 210

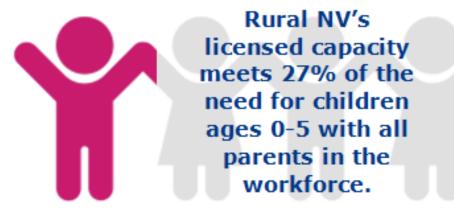


Child Care Demand in Across Counties



Children living in single-working parent and dual-earner households must have safe, reliable, high-quality child care to support their development while their parents work.

Nevada	Total C	hildren	All Parents Work		
Counties	Ages 0-5	Ages 6-12	Ages 0-5 <i>A</i>	Ages 6-17	
Carson City	3,731	4,546	74.9%	78.9%	
Churchill	1,751	2,482	78.2%	74.9%	
Clark	161,110	203,782	64.7%	69.4%	
Douglas	1,989	3,089	63.3%	74.2%	
Elko	4,513	5,866	47.3%	64.9%	
Esmeralda	26	46	11.5%	38.6%	
Eureka	127	192	78.0%	77.4%	
Humboldt	1,451	1,698	59.3%	68.7%	
Lander	217	811	67.3%	84.0%	
Lincoln	242	368	24.0%	59.9%	
Lyon	3,892	5,087	81.2%	78.3%	
Mineral	309	390	73.5%	67.1%	
Nye	2,637	3,393	43.7%	57.9%	
Pershing	366	475	86.5%	85.4%	
Storey	225	242	67.1%	42.5%	
Washoe	32,881	39,803	71.2%	74.2%	
White Pine	516	776	85.4%	85.6%	
NEVADA	215,983	273,046	65.7%	70.4%	

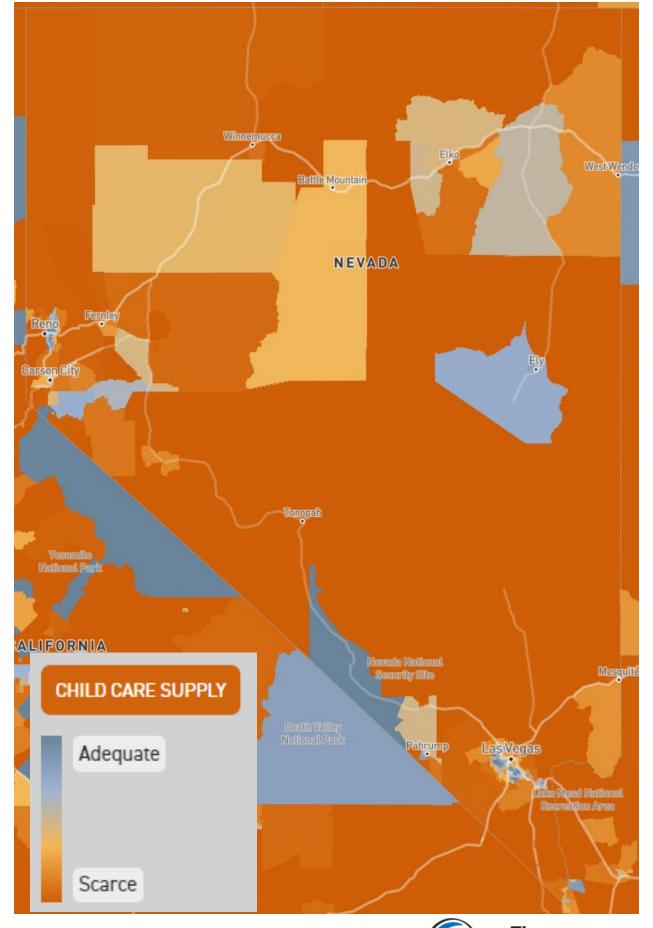


14,169 children ages 0-5 live in rural households with all available parents in the workforce.



Nevada is a Child Care Desert

- Center for American Progress: A child care desert is any census tract with more than 50 children under age 5 that contains either no child care providers or so few options that there are more than three times as many children as licensed child care slots.
- 51% of people in the United States live in a child care desert.
- 72% of all Nevada residents live in a child care desert
 - 77% of Hispanic/Latino families,
 - 79% of rural families, and
 - 80% of low-income families
- https://childcaredeserts.org/





Price of Licensed Child Care

Annual Average Cost of Care						
Licensed Center Infants	\$ 13,420					
Licensed Center 4-year olds	\$ 11,045					
Licensed Family Care Infants	\$ 10,390					
Licensed Family Care 4-year-olds	\$ 9,621					

Center-based infantcare exceeds the price of tuition and fees at UNR & UNLV by roughly 35%. 30 credits per year

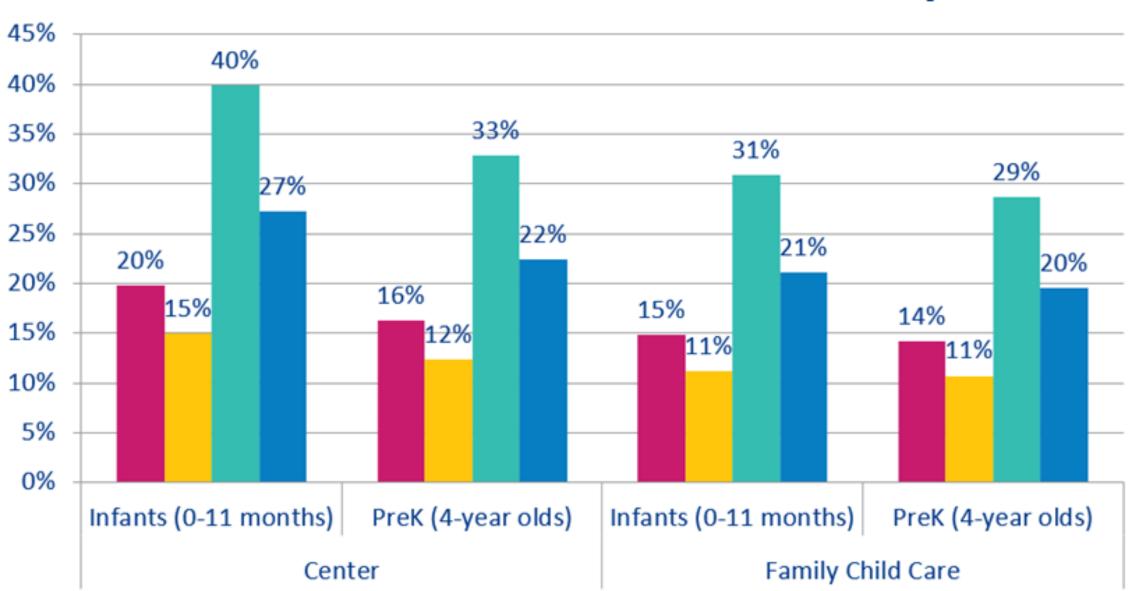
	Centers		Family Child Care				
County*	Infants 4	1-Year-Olds	County*	Infants	4-Year-Olds		
Carson City	\$ 11,042	\$ 8,993	Carson City	\$ 7,821	\$ 7,821		
Churchill	\$ 9,255	\$ 7,434	Churchill**	\$ 7,821	\$ 7,821		
Clark	\$ 14,139	\$ 11,751	Clark	\$ 10,342	\$ 9,185		
Douglas	\$ 9,381	\$ 8,858	Douglas	\$ 7,821	\$ 7,821		
Elko	\$ 9,891	\$ 7,274	Elko	\$ 7,821	\$ 7,821		
Humboldt	n/a	\$ 11,341	Humboldt**	\$ 9,125	\$ 9,125		
Lander	\$ 7,200	\$ 6,750	Lander**	\$ 10,428	\$10,428		
Lyon	\$ 9,994	\$ 8,951	Lyon	\$ 9,125	\$ 8,408		
Nye	\$ 7,361	\$ 6,774	Nye**	\$ 7,821	\$ 7,951		
Pershing	\$ 11,732	\$ 10,429	Washoe	\$ 10,520	\$ 9,878		
Storey	n/a	\$ 7,821	*counties not listed do not have licensed care type for infants or 4-year-olds **group family child care				
Washoe	\$ 13,817	\$ 11,282					
White Pine	\$ 17,207	\$ 11,604					

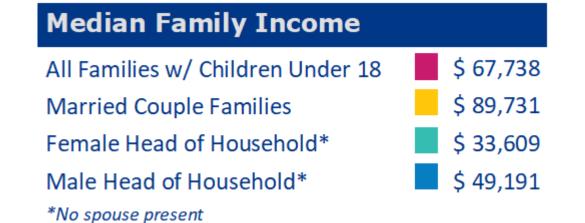
- True COST of care is not the same as the price licensed child care providers charge parents.
- True COST of infant care with a 1:4 ratio is over \$18,000/year.

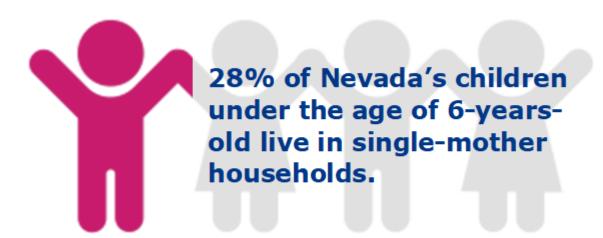


Affordability of Licensed Child Care

Cost of Licensed Care as a % of Median Family Income







How much is enough?

https://www.childrenscabinet.org/stay-informed/cost-of-basic-needs-in-nevada/

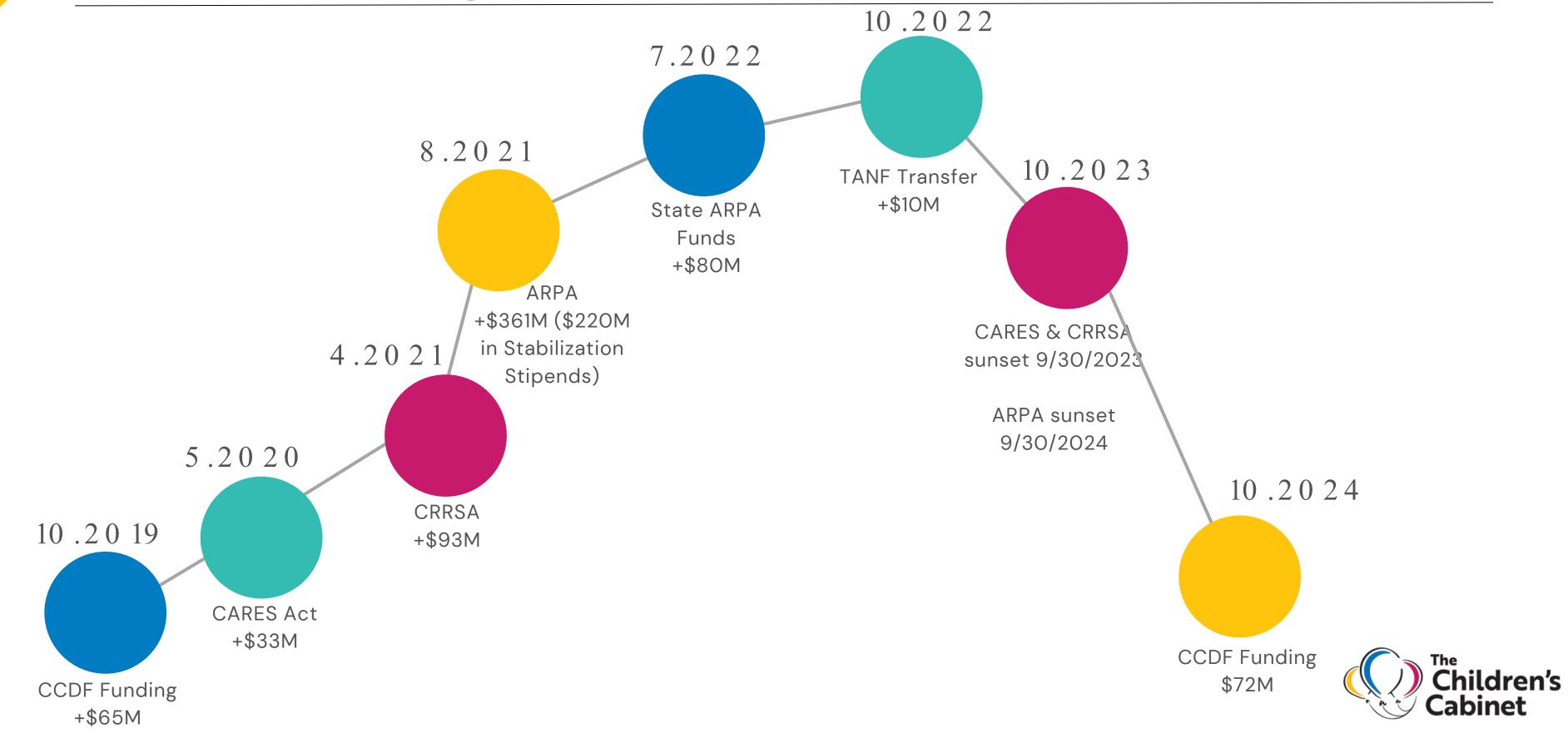


Primary Investment: Child Care and Development Fund

- CCDF is a federal and state partnership program authorized under the Child Care and Development Block Grant Act (CCDBG).
- States use CCDF to provide financial assistance to low-income families to access child care so they can work or attend a job training or educational program.
- CCDF serves children from birth through age 12 or 19 for children with special needs.
- States also use CCDF funds to invest in improving the skills and qualifications of the teacher workforce, supporting child care programs to achieve higher standards, and provide consumer education to help parents find and select child care that meets their families' needs.



CCDF Funding to Sustain & Support Child Care



Stimulus Funding Projects & Initiatives



Systems Projects

Fiscal Mapping • Alternative Cost
Modeling • Network Analysis •
Child Care Landscape Analysis •
Early Childhood Workforce
Framework • Nevada Association
for Infant & Early Childhood
Mental Health • Marketing &
Outreach Campaign • CBO Grants
• Data System Modernization •
Community Development
Financial Institution
Establishment for Lending




Parent Supports

Subsidy Expansion • Copayment
Coverage • Family Leadership
Council • Parent Education &
Engagement Expansion •
Navigators • Vroom Expansion •
Nevadachildcare.org • Early
Childhood Community Health
Workers



Provider Supports

• Staff Stipends • Training &
Background Check Fee Support •
FFN Pay Restitution • Infant/Toddler
Slots • Business Financing &
Consultation • Family Child Care
Capacity Building • Kith & Kin
Networking • Strong Start Child Care
Services Center • PPE & Janitorial
Supplies • Telehealth, Telemental
Health, Dental & Vision Benefits • NV
Cares Rent to Own Group FCC • QRIS
Expansion



Employer Child Care Capacity
Building Project • Business
Symposium



CCDF Subsidy Caseload Sept 2023 v. Sept 2024

	September 2023		September 2024		Difference				
County	Providers	Enroll	Attend	Providers	Enroll	Attend	Providers	Enroll	Attend
Carson City	13	150	123	20	129	86	7	-27	-37
Churchill	4	95	65	6	108	86	2	13	21
Douglas	13	139	104	16	126	108	3	-13	4
Elko	6	40	32	8	34	27	2	-6	-5
Humboldt	7	45	23	8	34	28	1	-11	5
Lyon	11	157	112	11	86	64	0	-71	-48
Pershing	2	21	18	2	21	17	0	0	-1
Storey	0	0	0	1	2	2	1	2	2
Washoe	188	1672	1249	211	1078	857	23	-594	-392
White Pine	1	2	2	2	0	0	1	-2	-2
Grand Total	245	2321	1728	285	1618	1275	40	-703	-453
Without WA	57	649	479	74	540	418	17	-109	-61



Biggest Child Care Challenges



Invest in High-Quality

Biggest return on investment in human capital is during the early childhood developmental period. Advocate for the wait for the return on investments in early childhood.



Sustain Investments

A return to pre-COVID funding levels will eliminate necessary supports for families and child care providers ultimately impacting the availability of quality care.



Licensed Care Shortage

Vast majority of Nevada is a child care desert.

Must continue to build capacity, especially
family child care and non -traditional hours.

Address barriers like HOAs, zoning, municodes



Child Care Workforce

Use workforce framework as a road map to investing in and supporting the workforce. Advocacy toolkit is being developed to align with framework.



Families Need Support

Child care is expensive, but providers do not charge parents the true cost of care and often workforce and quality subsidize the difference. Support policies that support access.



Providers Need Support

Ensure providers continue to have access to lending and business supports to start up child care. Sustain and grow successful COVID support programs.



Thank you!

Marty Elquist • melquist@childrenscabinet.org

